


MSD300

Sending Card

V2.3.0



Specifications

Change History

Document Version	Release Date	Description	
V2.3.0	2020-09-02	Added the hot backup verification function.	
		Optimized the device cascading solution. Up to 20 devices can be cascaded.	
		 Fixed the problem that the displayed resolution becomes 0x0 occasionally. 	
		Fixed the problem that the pre-stored image flashes when no input source is available.	
		 The default screen configuration information becomes 128×128 after factory reset. 	
		Changed the default resolution after initialization to 1080p.	
		Updated the product appearance diagram.	
V2.2.1	2019-10-31	Optimized the dimensions diagram.	
V2.2.0	2019-03-13	Updated the document style.Optimized the document content.	

Introduction

The MSD300 is a sending card developed by NovaStar. It supports 1x DVI input, 1x audio input, and 2x Ethernet outputs. A single MSD300 supports input resolutions up to 1920×1200@60Hz.

The MSD300 communicates with PC via type-B USB port. Multiple MSD300 units can be cascaded via UART port.

As a highly cost-effective sending card, the MSD300 can be mainly used in the rental and fixed installation applications, such as concerts, live events, security monitoring centers, Olympic Games and various sports centers.

Features

- 2 types of input connectors
 - 1x SL-DVI
 - 1x AUDIO
- 2x Gigabit Ethernet outputs
- 1x light sensor connector
- 1x type-B USB control port
- 2x UART control ports

They are used for device cascading. Up to 20 devices can be cascaded.

Pixel level brightness and chroma calibration

Working with NovaLCT and NovaCLB, the sending card supports brightness and chroma calibration on each LED, which can effectively remove color discrepancies and greatly improve LED display brightness and chroma consistency, allowing for better image quality.

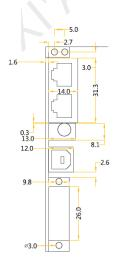
Appearance

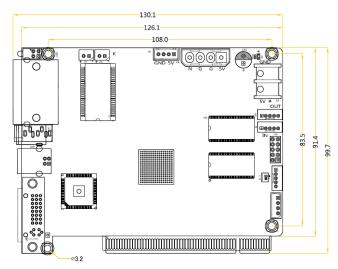


All product pictures shown in this document are for illustration purpose only. Actual product may vary.

Indicator	Status	Description	
RUN	Slow flashing (flashing once in 2s)	No video input is available.	
(Green)	Normal flashing (flashing 4 times in 1s)	The video input is available.	
	Fast flashing (flashing 30 times in 1s)	The screen is displaying the startup image.	
	Breathing	The Ethernet port redundancy has taken effect.	
STA (Red)	Always on	The power supply is normal.	
	Off	The power is not supplied, or the power supply is abnormal.	
Connector Type	Connector Name	Description	
Input	DVI	1x SL-DVI input connector Resolutions up to 1920×1200@60Hz Custom resolutions supported Maximum width: 3840 (3840×600@60Hz) Maximum height: 3840 (548×3840@60Hz) DOES NOT support interlaced signal input.	
	AUDIO	Audio input connector	
Output	2x RJ45	 2x RJ45 Gigabit Ethernet ports Capacity per port up to 650,000 pixels Redundancy between Ethernet ports supported 	
Functionality	LIGHT SENSOR	Connect to a light sensor to monitor ambient brightness to allow for automatic screen brightness adjustment.	
Control	USB	Type-B USB 2.0 port to connect to PC	
	UART IN/OUT	Input and output ports to cascade devices. Up to 20 devices can be cascaded.	
Power	DC 3.3 V to 5.5 V		

Dimensions





Tolerance: ±0.1 Unit: mm

Specifications

Electrical Specifications	Input voltage	DC 3.3 V to 5.5 V	
	Rated current	0.6 A	
	Rated power consumption	3 W	
Operating Environment	Temperature	-20°C to +75°C	
	Humidity	10% RH to 90% RH, non-condensing	
Physical Specifications	Dimensions	130.1 mm × 99.7 mm × 14.0 mm	
1	Net weight	104.3 g Note: It is the weight of a single card only.	
Packing Information	Cardboard box	335 mm × 190 mm × 62 mm Accessories: 1x USB cable, 1x DVI cable	
	Packing box	400 mm × 365 mm × 355 mm	
Certifications	EMC, RoHS, PFOS, FCC		



The values of rated current and power consumption are measured under the following conditions. The data may vary due to the onsite conditions and different measuring environments. The data is subject to actual usage.

- A single MSD300 is used without device cascading.
- A DVI video input and two Ethernet outputs are used.

Video Source Features

Input Connector	Features			
	Bit Depth	Sampling Format	Max. Input Resolution	
Single-link DVI	8bit	RGB 4:4:4	1920×1200@60Hz	

www.novastar.tech



FCC Caution

Any Changes or modifications not expressly approved by the party responsible for compliance could void the user's authority to operate the equipment.

This device complies with part 15 of the FCC Rules. Operation is subject to the following two conditions: (1) This device may not cause harmful interference, and (2) this device must accept any interference received, including interference that may cause undesired operation.

Note: This equipment has been tested and found to comply with the limits for a Class A digital device, pursuant to part 15 of the FCC Rules. These limits are designed to provide reasonable protection against harmful interference when the equipment is operated in a commercial environment. This equipment generates, uses, and can radiate radio frequency energy and, if not installed and used in accordance with the instruction manual, may cause harmful interference to radio communications. Operation of this equipment in a residential area is likely to cause harmful interference in which case the user will be required to correct the interference at his own expense.

PAGE

Copyright © 2020 Xi'an NovaStar Tech Co., Ltd. All Rights Reserved.

No part of this document may be copied, reproduced, extracted or transmitted in any form or by any means without the prior written consent of Xi'an NovaStar Tech Co., Ltd.

Trademark

NOVA 5TAR is a trademark of Xi'an NovaStar Tech Co., Ltd.

Statement

Thank you for choosing NovaStar's product. This document is intended to help you understand and use the product. For accuracy and reliability, NovaStar may make improvements and/or changes to this document at any time and without notice. If you experience any problems in use or have any suggestions, please contact us via the contact information given in this document. We will do our best to solve any issues, as well as evaluate and implement any suggestions.

Official website www.novastar.tech

Technical support support@novastar.tech